

INSTRUCTIONS FOR: MOTORCYCLE PORTABLE FOLDING WORKBENCH 360KG

MODEL NO: MCW360

Thank you for purchasing a Sealey product. Manufactured to a high standard this product will, if used according to these instructions and properly maintained, give you years of trouble free performance.



IMPORTANT: PLEASE READ THESE INSTRUCTIONS CAREFULLY. NOTE THE SAFE OPERATIONAL REQUIREMENTS, WARNINGS & CAUTIONS. USE THE PRODUCT CORRECTLY AND WITH CARE FOR THE PURPOSE FOR WHICH IT IS INTENDED. FAILURE TO DO SO MAY CAUSE DAMAGE AND/OR PERSONAL INJURY AND WILL INVALIDATE THE WARRANTY. KEEP THESE INSTRUCTIONS SAFE FOR FUTURE USE.

1. SAFETY

- Ensure safety strap is securely fitted before moving workbench.
- Select a work area suitable for the workbench and keep the area clean, tidy and free from unrelated materials. Ensure there is adequate lighting.
- ✓ Stand the workbench on a stable surface strong enough to take the weight of the workbench and the motorcycle.
- Ensure that the motorcycle is secure and stable before beginning to work on it.
- \checkmark The maximum motorcycle weight is 360kg. **DO NOT** exceed this rated capacity.
- \checkmark Maintain the workbench in good condition.
- Replace or repair damaged parts. Use recommended parts only, unauthorised parts may be dangerous and will invalidate the warranty.
- Remove ill fitting clothing, remove ties, watches, rings and other loose jewellery and contain long hair.
- ✓ Maintain correct balance and footing. Ensure the floor is not slippery and wear non-slip shoes.
- ✓ Keep children and unauthorised persons away from the work area.
- **X DO NOT** attempt to ride a motorcycle up onto the workbench.

2. INTRODUCTION

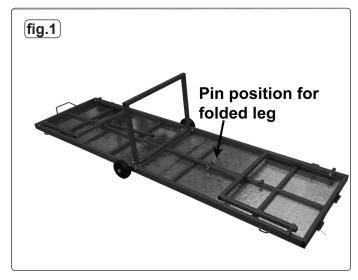
Lightweight, folding design with transportation wheels makes this work bench totally mobile for use anywhere. With a working height of 460mm, it is ideal for servicing/maintenance. Additionally the loading ramp doubles as a convenient workshop stool. Folding design allows compact storage where workshop space is limited. Suitable for professional workshops, mobile mechanics, enthusiasts, track days or as a display table in showrooms.


3. SPECIFICATION

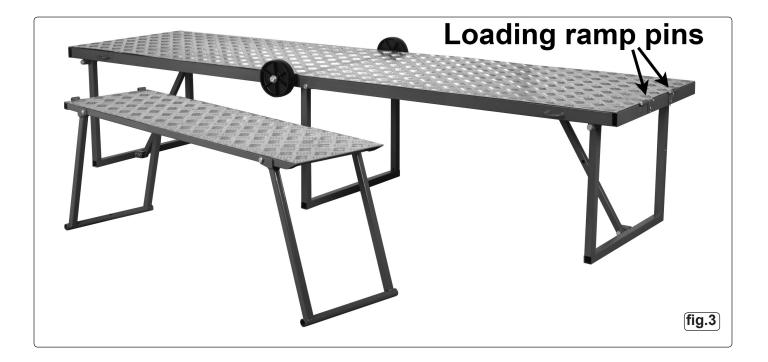
Model No:
Maximum Load Capacity:
Maximum Height:
Platform Width/Length:
Ramp Length: 1100mm
Folded Dimensions (L x W x D): . 1100 x 600 x 150mm
Weight:

4. OPERATION

- 4.1. Wheel workbench to its desired location.
- 4.2. With assistance lay the workbench on the ground, undo the safety strap and open the two halves out flat. The middle leg will deploy itself.
- **4.3.** Remove the R clip from the pin on the middle of the leg brace. Remove the pin, see fig.1.
- 4.4. Fold out the leg perpendicular to the workbench and secure the leg brace using the pin and R clip, see fig.2.
- 4.5. Repeat operations 4.3. and 4.4. for the other leg.
- 4.6. With assistance, turn the workbench the right way up. Note: Take care that the loading ramp does not swing out whilst the workbench is being
- turned the right way up.
- 4.7. Fold the loading ramp down.
- 4.8. Workshop Stool
- 4.8.1. Remove the R clips and pins which hold the loading ramp to the workbench, see fig.3.
- 4.8.2. Turn the loading ramp over and remove the R clip and pin to let the legs unfold. Turn the right way up.







Parts support is available for this product. To obtain a parts listing and/or diagram, please log on to www.sealey.co.uk, email sales@sealey.co.uk or telephone 01284 757500.



Environmental Protection. Recycle unwanted materials instead of disposing of them as

 waste. All tools, accessories and packaging should be sorted, taken to a recycle centre and disposed of in a manner which is compatible with the environment.

NOTE: It is our policy to continually improve products and as such we reserve the right to alter data, specifications and component parts without prior notice. **IMPORTANT:** No liability is accepted for incorrect use of this product.

Sole UK Distributor, Sealey Group,

Kempson Way, Suffolk Business Park,

WARRANTY: Guarantee is 12 months from purchase date, proof of which will be required for any claim.

INFORMATION: For a copy of our latest catalogue and promotions call us on 01284 757525 and leave your full name and address, including postcode.

Bury St. Edmunds, Suffolk,

IP32 7AR



© Jack Sealey Limited

Original Language Version

MCW360 Issue: 1 - 29/08/14)

www.sealey.co.uk

sales@sealey.co.uk

11284 757500

<u>a</u> 01284 703534